Evaluation of microreactor requirements and performance in an existing well-characterized microgrid

Project 20-19693

Alvin Lee, Dimitri Kalinichenko, Lucas Wodrich Caleb S. Brooks (PI), Tomasz Kozlowski (co-PI) University of Illinois

March 5th, 2024

Project Purpose:

To quantify the opportunities and challenges of operating micro-reactors in populated, decentralized power generation environments and the potential for deployment in established micro-grids with diverse power generation sources.

Project Objectives:

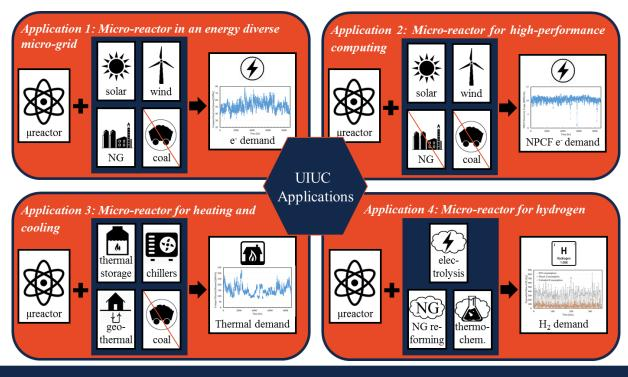
- 1) Develop integrated system modeling of micro-reactor applications.
- 2) Incorporate available data to validate modeling.
- 3) Simulate normal and bounding events.
- 4) Determine economic performance requirements across applications.
- 5) Identify operational requirements and opportunities across applications.
- 6) Determine the scalability of microreactor deployment at campuses and other existing microgrids.

Project Outcomes:

- 1. Detailed analysis of the market potential for micro-reactors in existing microgrids
- 2. Expansion of the Modelica-based hybrid energy system modeling to include the existing well-characterized environment of a functioning microgrid with diverse energy generation and dispatch portfolio,
- 3. Economic target for microreactors deployed as electricity producers, thermal energy producers, and hydrogen producers,
- 4. Identification of specific economic and technical opportunities to guide technology development efforts,

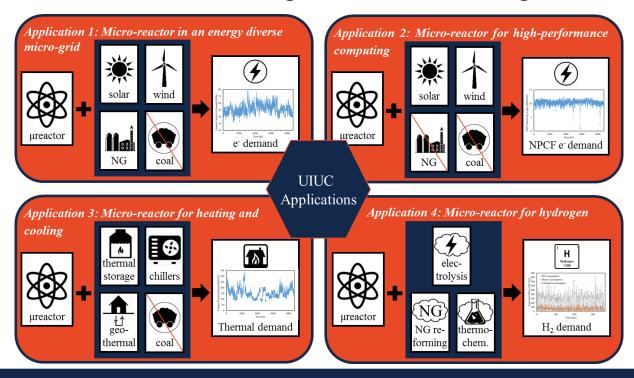
5. Foundational training of the next generation of nuclear engineers in the critical path for the wide adoption of clean, safe,

reliable nuclear power.



Project Outcomes Summary:

- 1. How does a microreactor perform under various microgrid configurations?
- 2. What is required of a microreactor to perform well in those configurations?
- 3. What are the most promising applications of a microreactor in a microgrid / distributed energy landscape?
- Start from an existing & well-characterized microgrid the UIUC Microgrid



Overview of UIUC Microgrid

Electrical

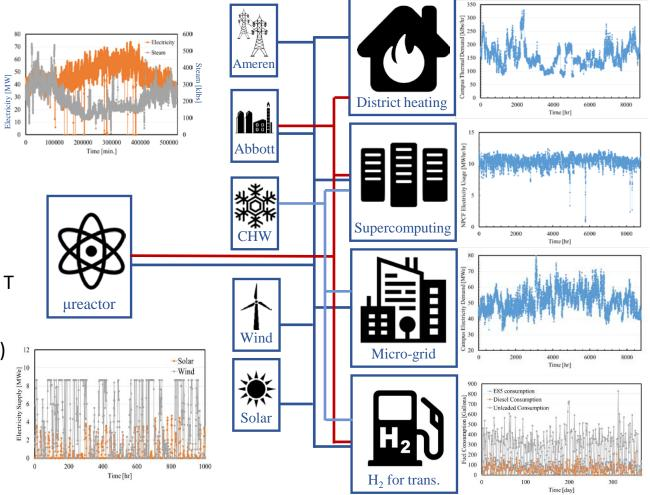
- 55 MW_e average demand (Peak 80 MW_e)
- Blue Waters Supercomputer up to 15 MW_e
- o Wind: ~25,000 MWhr/yr
- Solar: ~7,200 MWhr/yr (20,000 MWhr/yr new installation)
- O Chillers: ~20 MW_e peak

Thermal

- o 50 MW_{th} average demand
- o High P steam constant, Low P steam varies with T
- o 6 Chilled water plants (2 steam, 21 electric)
- Energy storage (6.5 million gallons chilled water)

Transportation

- Campus fleet ~ 800 gallons/day
- Campus bus system: up to 3,400 gallons/day
- o Bus system: 10 new H₂ busses



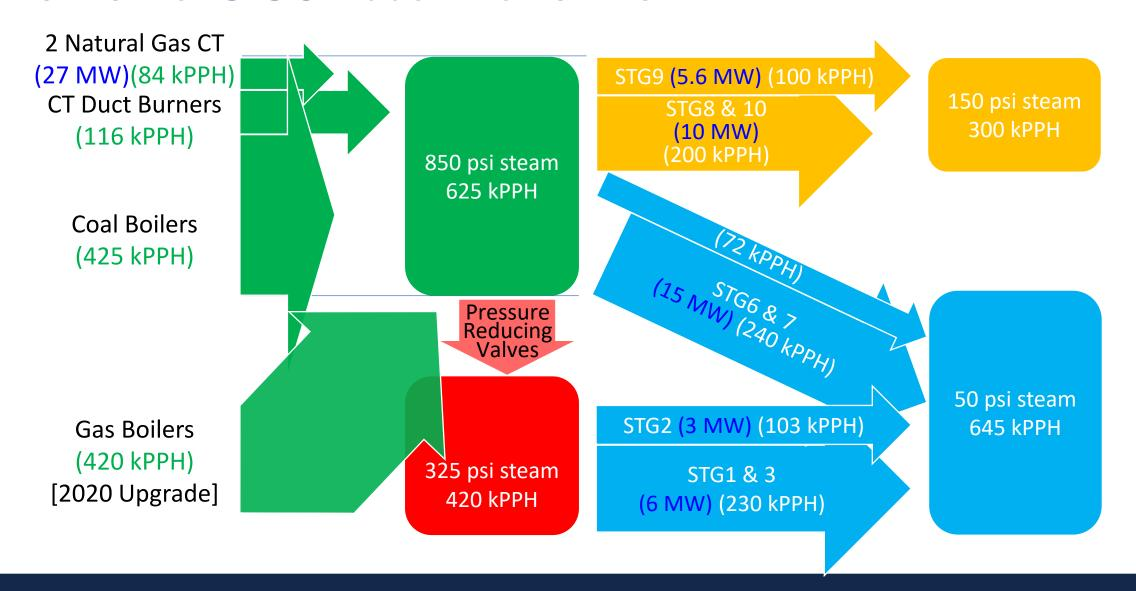
Overview of UIUC Microgrid

• 2019 UIUC emission sources:

| Scope | Scope Definition | Emissions (MTCO2e; %) | Campus Energy Source % | Campus Electricity % |
|-------|--|--------------------------|------------------------|----------------------|
| 1 | Emissions produced on campus within UIUC control | 195,459; 45.1% | 80%* | 43.10% |
| 2 | Emissions from purchased electricity | 183,595; 42.3% | 20% | 56.90% |
| 3 | Emissions from off campus university activities | 54,743; 12.6% | N/A | N/A |

^{*}Calculated from fuel consumption

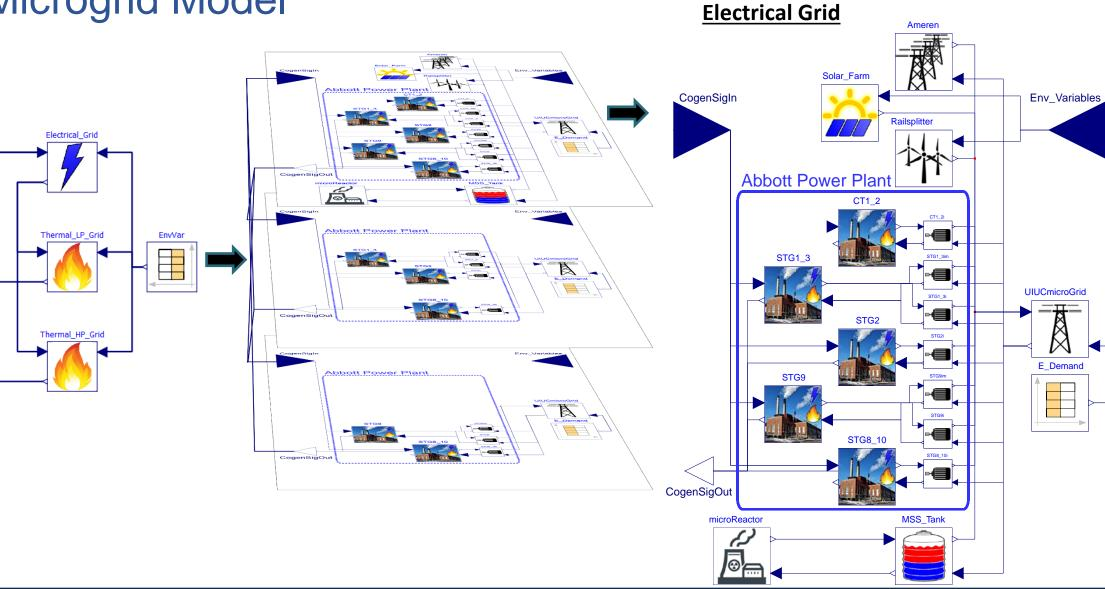
Overview of UIUC Abbott Power Plant



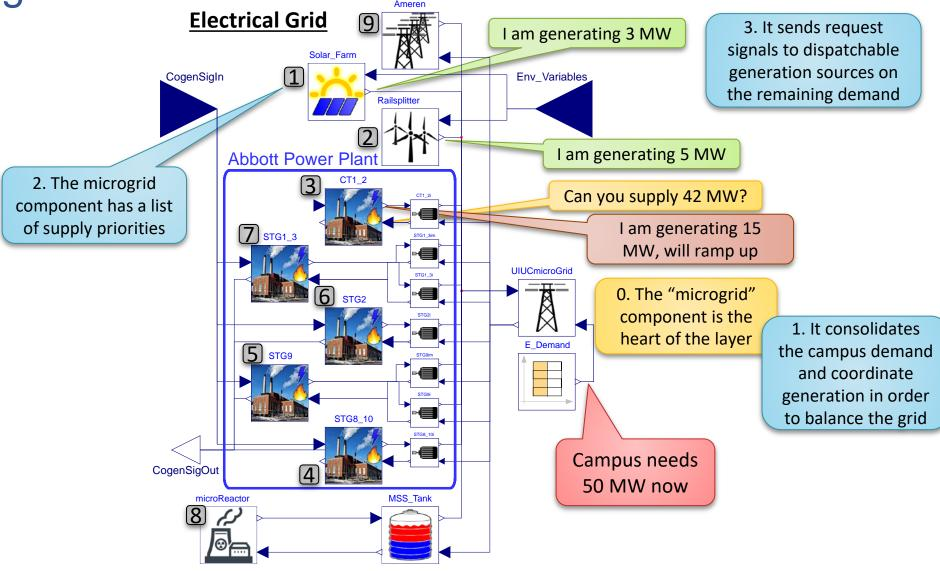


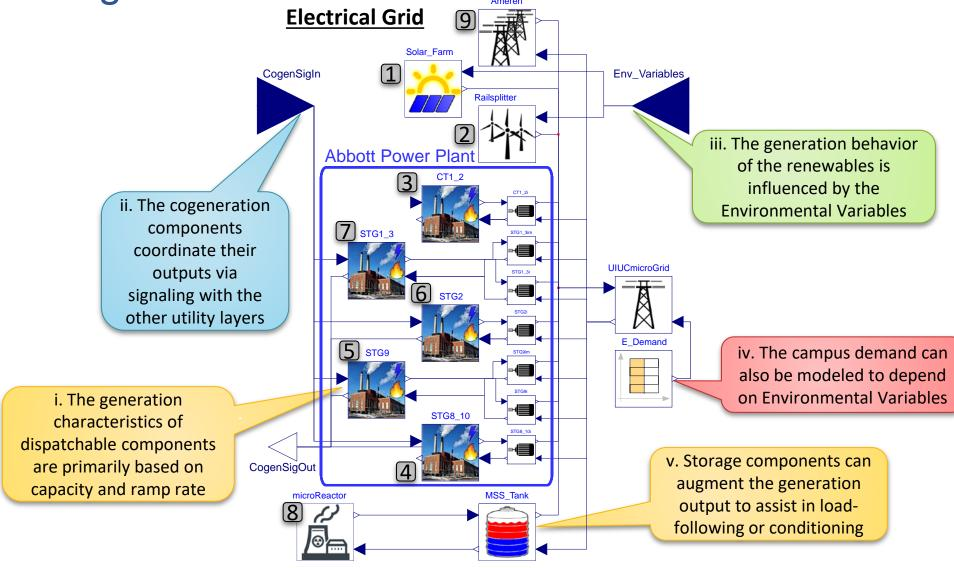
Approach – Microgrid Modeling

- Main idea: Create a simplified model of the microgrid to provide information on the minutes scale and perturb component parameters and configurations to obtain optimal solution
- Simplified in terms of variables used
 - E.g. For electrical grid: MW and MWhr for power and energy exchange instead of the more fundamental variables (Volt, Ampere, Hertz)



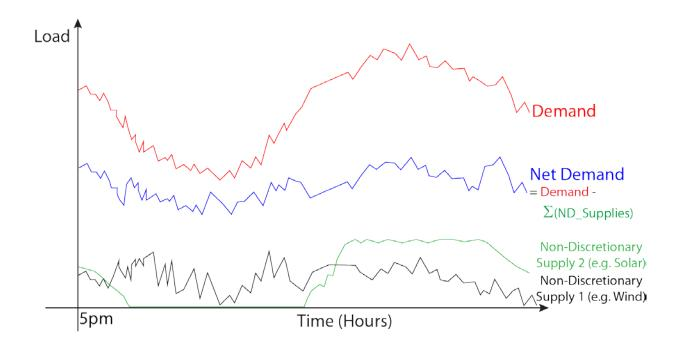






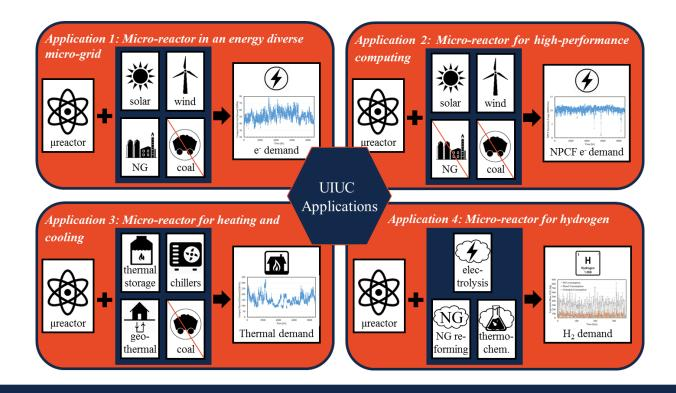
Using the microgrid model with good quality input data, we can determine:

- . Demand, based on environmental variables such as temperature, time of year, etc.
- ii. Supply behavior, in response to demand and other internal system complexities such as cogeneration.
- iii. Tally total demand & supply, fuel usage, costs, greenhouse gas emissions, etc.



Overview of Subtasks 2.1 and 2.3 Results

- Task 2.1: Use of microreactor solely for electricity generation in an energy-diverse UIUC microgrid.
- Task 2.3: Use of microreactor for steam (and electricity) generation with a focus on heating and cooling.



Select Key Scenarios From Subtasks 2.1 and 2.3

| Task | Configuration | Cost Savings ¹ [\$M/y] | Emissions Reduction [10 ³ MTCO2/y] | Key Findings |
|------------------------------------|---|---|---|--|
| 2.1: Electricity | Baseload CT with load- following μR | 1.98 | | CTs baseload while μR+MSS provides load-following μR+MSS helps to condition power by reducing fluctuations and provide some electricity arbitrage |
| Generation (5 MW _e) | Baseload μR with load- following CT | 1.10 | UIUC: 11.3 Grid: 9.0 Total: 20.3 | µR baseloads with load-following CT to minimize fossil fuel usage Some emissions reduction but less cost savings due to lower export of excess electricity Resistant against increase in natural gas prices, esp. above \$3.86/MMBTU |
| 2.3: Steam & Electricity for | Boiler Retrofit | 1.45 | UIUC: 25.1 Grid: 1.2 Total: 26.3 | µR retrofitted onto existing coal boiler in APP to produce boiler steam Relegates production to APP using existing APP infrastructure 1.9 MW_e + 36.8 kPPH steam, or throttle up to 3.7 MW_e + 0 kPPH steam (condensing mode) |
| UIUC (15 MW _{th}) | Cogeneration 50 psi with MSS | 1.60 | | STG exhaust as 50 psi steam for campus heating MSS enables load-following 2.3 MW_e + 35.3 kPPH steam |

¹Cost savings refer to the reduction in electricity and fuel expenses as compared to the current UIUC microgrid without a microreactor.

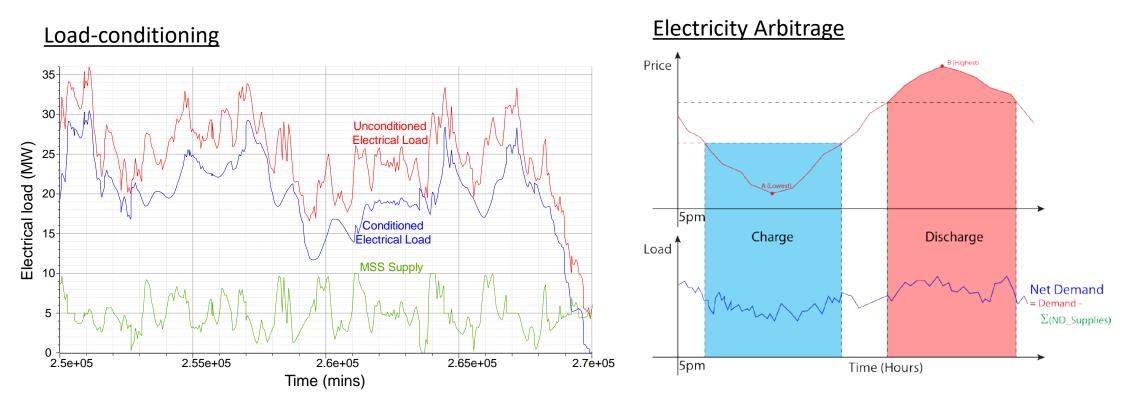


Some Key Takeaways From Subtasks 2.1 and 2.3 Results

- Ideal microreactor deployment approach depends on the specific goal and scenarios
 - E.g., If reduction of local emissions is a priority, then cogeneration is better than sole electricity generation which only offset grid emissions.
 - E.g., If existing infrastructure is available, then retrofit may be better than cogeneration due to cost and complexity reduction.
- Potential cost reduction from a microreactor is highly dependent on price of electricity and the fuel it replaces (i.e. natural gas). In the simulated period, the average electricity price was about \$25/MWh and \$2.87/MMBTU for gas.
 The prices have increased significantly over the years and would result in much greater cost reduction for present microreactor deployments.
- As the electricity grid shifts towards clean energy sources, the focus would be on reducing local emissions generation.

Load-Conditioning and Electricity Arbitrage by MSS

- Load-conditioning by the Molten Salt Storage (MSS) system attempts to smooth the electrical load which is important for achieving a self-reliant microgrid.
- Electricity arbitrage by the MSS allows additional cost reduction by charging the MSS during periods of low electricity prices and discharging during periods with high prices.

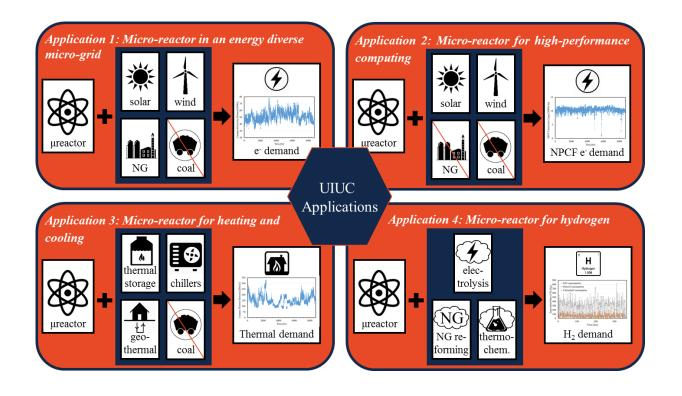


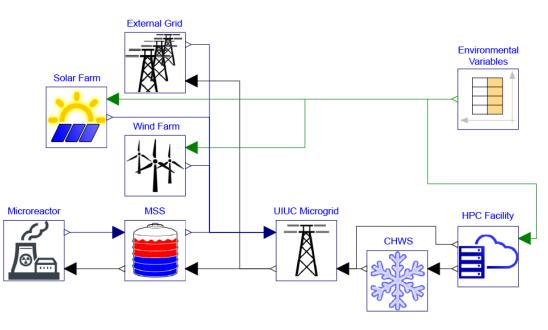
Load-Conditioning and Electricity Arbitrage by MSS

- Load-conditioning and electricity arbitrage provide small amounts of energy cost savings (\$60k/y and \$90k/y, respectively) as compared to the energy cost savings by the microreactor itself (\$1.9M/y).
- However, besides market based optimization, an MSS can provide value through other aspects as well:
 - 1. An MSS system can decouple the demand load variation from the microreactor neutronics by providing buffer to the load variation. This reduces the number and frequency of control rods maneuvers
 - 2. An MSS system can enhance the short term load-following capability of a microreactor-MSS system.
 - 3. An MSS system can serve as a heat reservoir in removing decay heat during SCRAM.

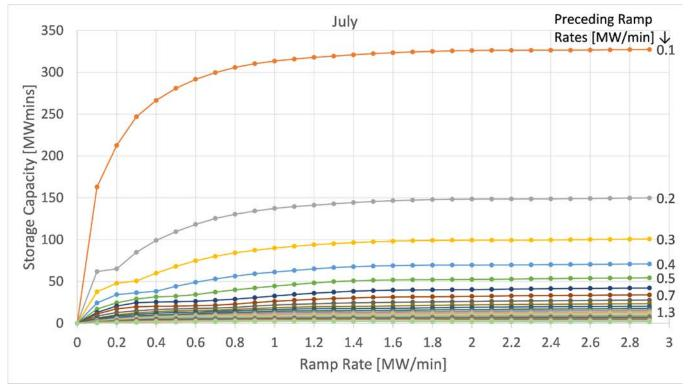
Overview of Subtask 2.2

- Task 2.2: Use of microreactor for High-Performance Computing (HPC).
- HPC is an energy intensive but high-value application.





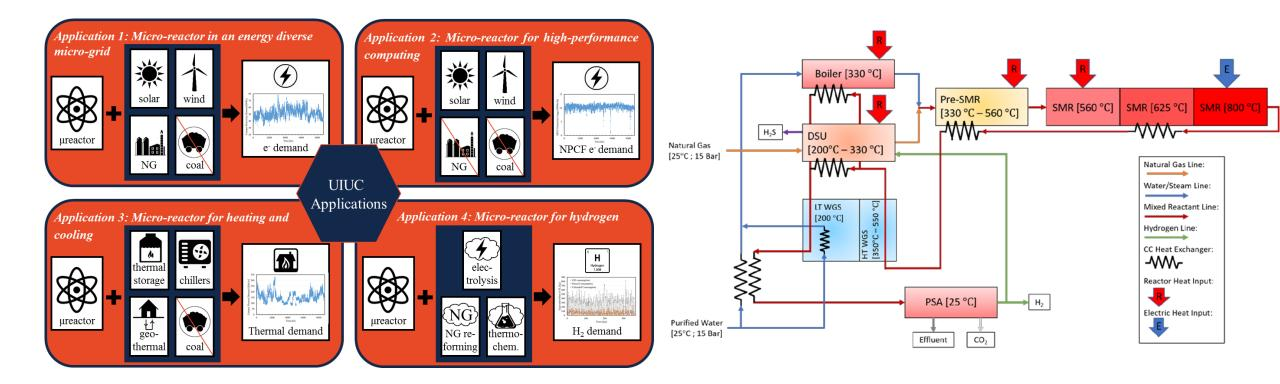
Key Results from Subtask 2.2



- HPC has very high load variation, requiring up to around 4 MW_e/min of ramping.
- Energy storage devices (MSS, batteries, flywheels) needed for load-following.
- Storage capacity reduced by 2 orders of magnitude if μR can ramp at just 0.3 MWe/min.
- Microreactor designs can greatly enhance versatility and expand use cases by including some load-following capability.

Overview of Subtask 2.4

- Task 2.4: Use of microreactor for hydrogen production.
- Task explored the pairing of a microreactor with low-temperature electrolysis (LTE), high-temperature electrolysis (HTE), and Steam-Methane Reforming (SMR).

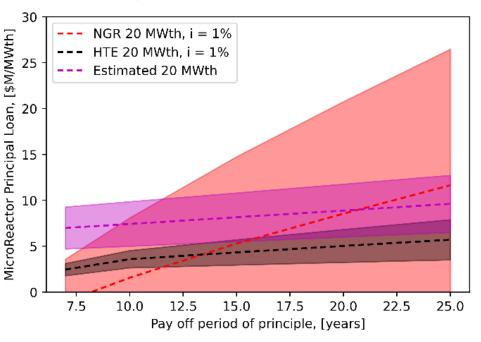


Key Results from Subtask 2.4

| Production Method | Yearly H ₂ Production [10 ³ Tonnes/y] | Emissions Reduction [10 ³ MTCO ₂ /y] | Emission Reduction Coefficient [MTCO ₂ /MWh _e -equivalent] |
|----------------------|--|--|--|
| LTE | 0.93 | 16.63 | 0.379 |
| HTE | 1.08 | 19.15 | 0.437 |
| NGR | 4.63 | 55.21 | 1.261 |

- LTE and HTE provide less emissions reduction than if the electricity input was used to offset grid electricity usage (emission coefficient 0.65 MTCO₂/MWh_e)
- NGR has process emissions, but the significantly larger production makes for the biggest reduction in emissions
- Hydrogen is a more valuable commodity compared to electricity, provided a demand is available
- All systems are able to fulfill the fueling needs and produce additional hydrogen for sale or export electricity to the grid
- Significant losses in hydrogen yield for transportation occur due to the compression to 700 bar

Stand-alone Hydrogen Systems (Full µR Output for H₂ Alone)



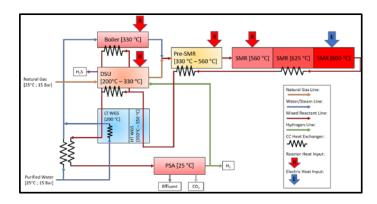
Meaning of this graph:

Using a 20 MW_{th} microreactor for H_2 production, at the known spreads in H_2 & NatGas prices, how much principal capital loan can we get if the net revenue is used to pay the amortized interest+principal?

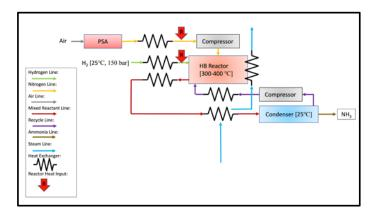
- Hydrogen provides a high-value commodity that can help pay off the principal loans required for first-of-a-kind microreactors
- NGR systems are more economically competitive than HTE, with the ability to meet available cost estimates with a 20 year pay-off period
- Tax credits in the Inflation Reduction Act of 2022 provide limited support for the economic viability of hydrogen generating systems

Overview of Task 3

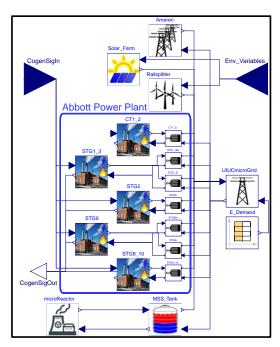
- Determine key economic drivers for successful microreactor deployment.
- Task analyzed various microreactor configurations for:
 - i. producing electricity,
 - ii. cogenerating steam and electricity,
 - iii. alternative products such as hydrogen and ammonia,
 - iv. economics of molten salt storage (MSS),
 - v. other microgrid markets.



Hydrogen Production



Ammonia Production



Electricity and/or Steam Generation

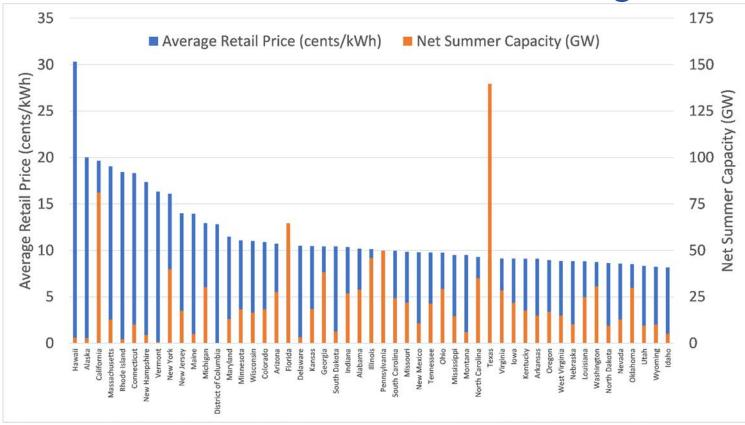
Key Results from Task 3

| Application | Configuration/Approach | Products | Emissions Reduction [10 ³ MTCO ₂ /y] | Achievable Principal Loan (APL) [\$M] |
|----------------------------------|---|---|--|--|
| Electricity Generation | 5 MW _e μR with STG | 5 MW _e | 28.4 | 18.6 |
| Electricity and Heating Steam | Retrofit in APP (15 MW _{th}) | 1.9 MW _e + 36.8 kPPH, or 3.7 MW_{e} + 0 kPPH steam | 26.3 | 19.7 |
| Cogeneration | Cogenerating STG (15 MW _{th}) | 3.0 MW _e + 33.0 kPPH | 31.4 | 17.4 |
| Hydrogen for Transport | HTE (5 MW _e μR) | 34.2 g _{H2} /s | 19.2 | 52.0 |
| (700 bar) | NGR (15 MW _{th}) | 147 g _{H2} /s | 56.0 | 35.1 |
| Hydrogen for Industrial Purposes | NGR (15 MW _{th}) | 198 g _{H2} /s | 23.6 | 59.5 |
| Hydrogen for Ammonia | NGR (15 MW _{th}) | 601 g _{NH3} /s | 31.1 | 178 |

- Hydrogen production using microreactor powered NGR resulted in greatest emissions reduction but lackluster APL and requires substantial increase in number of hydrogen vehicles.
- Ammonia production from microreactor-based hydrogen yielded greatest APL over 20 years and has a readily available demand from agricultural sector; promising for first-of-a-kind plant.
- Electricity and/or steam generation yielded lowest APL of all configurations (in Illinois).

Note: The APL indicates the potential revenue of the microreactor itself. APL was calculated by inputting the net monthly revenue of the configuration to an inverse-amortization formula and subtracting the capital cost of associated infrastructure

Key Results from Task 3 – Other Microgrid Markets



Average retail prices of electricity and net summer capacity of US states in 2021, sorted from highest to lowest electricity prices

https://www.eia.gov/electricity
/state/

- Microreactor deployment in other markets such as in Hawaii and Alaska could be economically viable due to much greater electricity prices (2 to 3 times).
- Islands and isolated rural communities would benefit from microgrid configuration.

Summary and Conclusion

- A modular modeling framework was developed to simulate the impact of a microreactor deployment within the UIUC microgrid and extended to other similar microgrids.
- The project explored four main applications for microreactor deployment:

 - 1. µGrid Electricity Generation 2. Steam & Electricity for Heating/Cooling
 - 3. Generation for High-Value HPC
 - 4. Production of Hydrogen
- The optimal microreactor configuration depends on the specific application
- In all cases, a microreactor:
 - 1. Reduces emissions
- 2. Enhance resiliency from external factors
- 3. Could provide process heat, thereby expanding range of possible products
- Ammonia production appears promising for first-of-a-kind plant based on economics
- Electricity and steam generation could be viable in other markets (outside Illinois)

Key Products/Publications

Journal Papers:

- L. Wodrich, A. J. H. Lee, C. S. Brooks, T. Kozlowski, Modeling of an Energy Diverse Embedded Grid for Microreactor Integration, Nuclear Technology, 2023
- A. J. H. Lee, L. Wodrich, D. Kalinichenko, C. S. Brooks, T. Kozlowski, Modeling Microreactor Application for High-Performance Computing, Nuclear Technology, 2024
- D. Kalinichenko, L. Wodrich, A. J. H. Lee, C. S. Brooks, T. Kozlowski, Microreactor Efficacy With Hydrogen Production Methods, Progress in Nuclear Energy, 2023

Conference Papers:

- A. J. H. Lee, L. Wodrich, C. Brooks, T. Kozlowski, Modeling and evaluation of micro-reactor deployment within existing microgrids, American Nuclear Society Winter Meeting, Washington D.C., November 30–December 3, 2021
- L. Wodrich, A. J. H. Lee, C.S. Brooks, T. Kozlowski, Determining Economic Efficacy of a Microreactor Within a University Campus, American Nuclear Society Winter Meeting, Washington D.C., November 13–November 17, 2022

Milestone Reports:

- A. J. H. Lee, L. Wodrich, D. Kalinichenko, A. Aziz, C. S. Brooks and T. Kozlowski, Evaluation of microreactor requirements and performance in an existing well-characterized microgrid Final Report; DOE NEUP Contract DE-NE0008972; Milestone ID: M2NU-20-IL-UIUC-030205-021," September 2023.
- A. J. H. Lee, D. Kalinichenko, A. Aziz, C. S. Brooks, T. Kozlowski, Evaluation of microreactor requirements and performance in an existing well characterized grid; Task 3: Evaluation of economic drivers and translation to other existing microgrids; Milestone ID: M3NU-20-IL-UIUC-030205-027, May 2023.
- L. Wodrich, D. Kalinichenko, A. J. H. Lee, C. S. Brooks, T. Kozlowski, Evaluation of microreactor requirements and performance in an existing well characterized grid; Task 2.4: Modeling Hydrogen Production Fulfilled by a Microreactor; Milestone ID: M3NU-20-IL-UIUC-030205-026, December 2022.
- A. J. H. Lee, L. Wodrich, D. Kalinichenko, C. S. Brooks, T. Kozlowski, Evaluation of microreactor requirements and performance in an existing well characterized grid; Task 2.2: Modeling Microreactors for High-Performance Computing; Milestone ID: M3NU-20-IL-UIUC-030205-024, September 2022.
- A. J. H. Lee, L. Wodrich, C. S. Brooks, T. Kozlowski, Evaluation of microreactor requirements and performance in an existing well-characterized microgrid; Task 2.1: Modeling Microreactors in an Energy Diverse Micro-Grid, UIUC Technical Report, Milestone ID: M3NU-20-IL-UIUC-030205-023, June 2022.
- L. Wodrich, A. J. H. Lee C. S. Brooks, T. Kozlowski, Evaluation of micro-reactor requirements and performance in an existing well-characterized micro-grid; Task 2.3: Modeling Microreactors for Building Climate Control, UIUC Technical Report, Milestone ID: M3NU-20-IL-UIUC-030205-025, November 2021.
- L. Wodrich, A. J. H. Lee, S. G. Dotson, R. E. Fairhurst Agosta, O. R. Yardas, C. S. Brooks, T. Kozlowski, K. D. Huff, Evaluation of micro-reactor requirements and performance in an existing well-characterized micro-grid; Task 1: Overview of campus energy portfolio and available data, UIUC Technical Report, Milestone ID: M3NU-20-IL-UIUC-030205-022, May 2021.